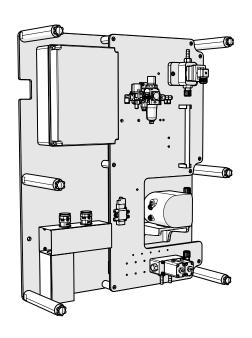
BRIGHTWELL



EXPANSION CHANNEL (PNEUMATIC)

TO EXPAND THE CONFIGURATION OF YOUR MULTIPLEX SYSTEM

PRODUCT DATA SHEET



Description

Introducing our innovative Industrial Laundry Expansion Channel, designed to integrate seamlessly with our Multiplex 1 Pro, Multiplex 2 or Multiplex 2 Pro distribution units, revolutionising your laundry operations.

Key Features:

Pneumatic Valve Integration: The expansion channel is equipped with advanced pneumatic valves, providing reliable and precise control over the flow of water and detergents. This ensures optimal performance and efficient utilisation of resources in your laundry operations.

Enhanced Configuration Options: 1+1, 2+1 and 4+1 configurations provide tailored solutions for different laundry requirements.

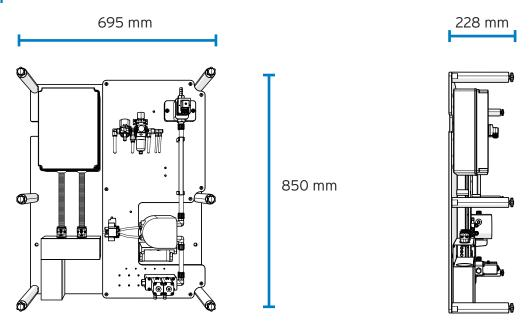
Technical Specifications

		Value
CONFIGURATION		1
	Number of products	2
		4
ELECTRIC PARAMETERS	Voltage	24 VDC
	Power	120W
AIR	Working pressure	4 bar
	Air intake	10 mm
	Average consumption	140 l/m
	Air entrainment	Optional
	Condensation filter	Intergrated
PANELS	Material	PVC

Technical Specifications

		Value	
PUMPS	Number	1 pump per channel. Main channel: Pneumatic double diaphragm pump	
	Flow rate (with water)	5 litres/minute	
	Body	PVDF	
	Membranes	PTFE	
	Non-return valves	PVDF/FFKM	
PRODUCT/WATER VALVES	Voltage	24 VDC	
	Air tube	4mm	
	Body	PVDF	
	Closure piston	PTFE	
	O-rings	FKM	
FLOW METERS	Standard measuring principle	Paddles + Hall effect sensor	
	Signal	24 VDC PNP	
	Body	PP	
	Paddles	PVDF	
	O-rin gs	FKM	
	Alternative	*Oval gear not included. Supplied on request. Reccomended with chemicals 180cP or higher.	
CALIBRATION	Mode	Via distributor	
	Measuring vase	Not included * recommend	

Diagram

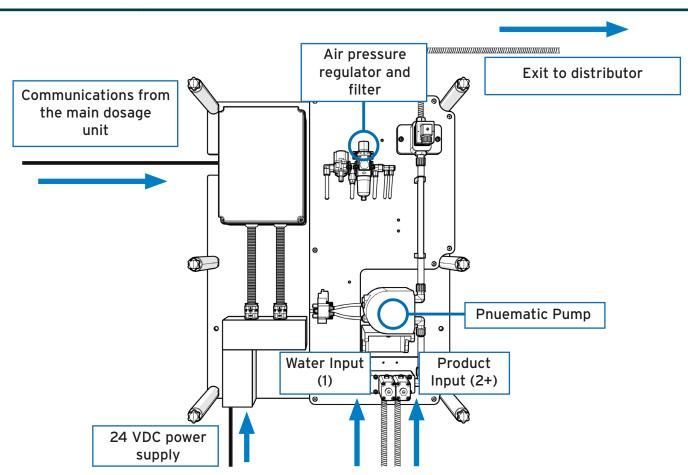


Dimensions

Weight

18.60 kg (approx)

Width	695 mm	Unit
Height	850 mm	
Depth	228 mm	



T +44 (0) 1273 513566 E sales@brightwell.co.uk W brightwell.uk