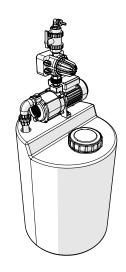
# **BRIGHTWELL**

## **BOOSTER TANK**

**BOOSTER TANK UNIT** 

PRODUCT DATA SHEET





#### **Description**

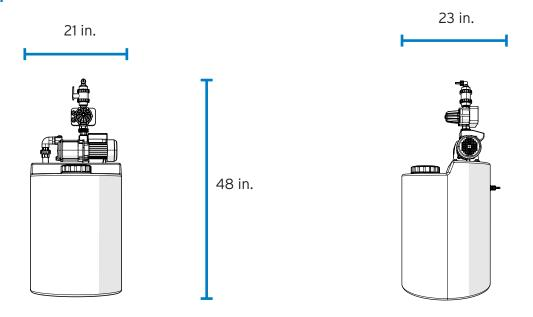
Introducing our booster tank, designed specifically to ensure a reliable supply of water into our Multiplex laundry dosing range.
Installing a booster tank is optional, however, recommended whenever the water pressures/ supplies are not in-line with our dosing units requirements. Our booster tank unit connects seamlessly to the multiplex unit and ensure optimal water pressure and flow are maintained during dosages.

Having a suitable water supply is essential to the efficiency of the dosage process and ultimately optimizing the wash performance.

#### **Technical Specifications**

	Value
MATERIALS	Tank: Polyethylene
	Pump: Molten Iron, INOX and EDPM
CONNECTORS	Material: Brass and PVC
	Connector: 3/8" - Tubing 10mm
TANK CAPACITY	32 Gallons
TARK CALACITY	SE dunons
PRESSURE RANGE	(Inlet) 22 PSI - 66 PSI
	(Outlet) - 44 PSI regulated
	10600L I/h (max)
POWER	230 VAC
	O.5kW
	4A

## Diagram



## Dimensions (in)

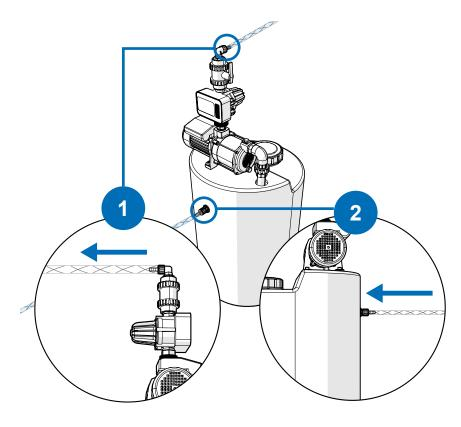
Width	Height	Depth
21	48	23

### Weight (No water)

XX lbs (approx)

#### Connection

- 1 Water Outlet 10mm 3/8" (3 bar regulated)
- Water Inlet 10mm 3/8"



T (+1) 913-956-4909 E sales@brightwell-inc.com W www.brightwell-inc.com