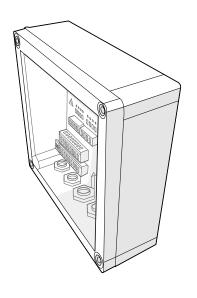
BRIGHTWELL



MACHINE INTERFACE MODULE

MULTIPLEX ACCESSORY

PRODUCT DATA SHEET



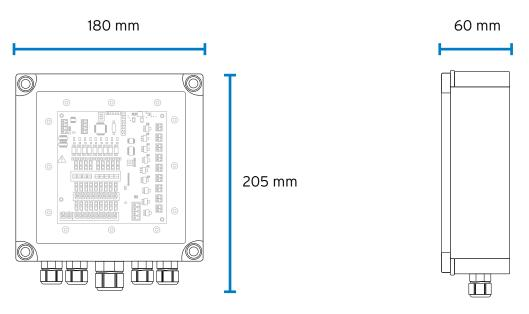
Description

The Machine Interface Module serves as a crucial interface between the washing machine and the control system. It receives incoming signals from the washer and translates them to activate the connected unit, ensuring smooth, efficient operations in an industrial laundry setting. Built with reliability in mind, the Machine Interface Module is designed to function seamlessly with a range of washing machine models, offering versatile compatibility and enhanced performance.

Technical Specifications

| | Value | |
|-------------------|--|--|
| MATERIALS | Case: ABS Cable Glands: PVC | |
| | Connectors: PA66 | |
| CONNECTORS | Terminal blocks 2-9 input | |
| POWER | 24V DC | |
| SIGNAL VOLTAGE | High: 110-240V DC/AC Low: 10-24V DC | |
| NUMBER OF SIGNALS | Up to 9 | |

Diagram



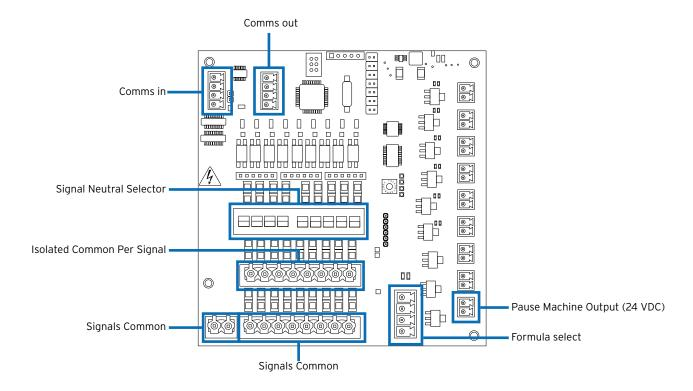
Dimensions (mm)

| Width | Height | Depth |
|-------|---|---|
| | • | • |
| 180 | 205 | 60 |
| | | |

Weight

750g (approx)

Connection



T +44 (0) 1273 513566 E sales@brightwell.co.uk W brightwell.co.uk

Unit 1, Rich Industrial Estate, Avis Way, Newhaven, East Sussex, BN9 0DU, UK